UniStreamTM Uni-I/OTM Modules UID-W1616R, UID-W1616T

Technical Specifications

This guide provides specifications for Unitronics' Uni-I/O™ Wide Modules.

Uni-I/O Wide modules are compatible with UniStream™ Programmable Logic Controllers. They may be either snapped onto the back of a UniStream™ HMI Panel next to a CPU-for-Panel to create an all-in-one HMI + PLC controller, or installed on a standard DIN Rail using a Local Expansion Kit.

Installation Guides are available in the Unitronics Technical Library at www.unitronicsPLC.com.

This specification sheet refers to the models in the following table:

Part no.	UID-W1616R	UID-W1616T
Inputs	16	16
Туре	Sink or Source , 24VDC	Sink or Source , 24VDC
Outputs	16	16
Туре	Relay, 24VDC (power supply)	Transistor, Source (pnp), 24VDC
Isolation	All inputs and outputs are isolated	

Inputs	UID-W1616R	UID-W1616T	
Number of inputs	16	16	
Туре	Sink or Source		
Isolation groups	Two groups of 8 inputs each		
Isolation voltage			
Group to bus	500VAC for 1 minute		
Group to group	500VAC for 1 minute		
Input to input within group	None		
Nominal voltage	24VDC @ 6mA		
Input voltage			
Sink/Source	On state: 15-30VDC, 4mA minimum		
	Off state: 0-5VDC, 1mA maximum		
Nominal impedance	4kΩ		
Filter	Settable between 1 to 32 ms (individually per group)		

Outputs UID-W1616R		UID-W1616T	
Number of outputs	16	16	
Output type	Relay, SPST-NO (Form A)	Transistor, Source	
Isolation groups	Two groups of 8 outputs each	One group of 16 outputs	
Isolation voltage			
Group to bus	1,500VAC for 1 minute	500VAC for 1 minute	
Group to group	1,500VAC for 1 minute	-	
Output to output within group	None	None	
Output power supply to bus	None	500VAC for 1 minute	
Output power supply to output	1,500VAC for 1 minute	None	
Current	2A maximum per output 8A maximum per group (Resistive load)	0.5A maximum per output.	
Voltage	250VAC / 30VDC maximum	See Outputs Power Supply specfication	
Minimum load	1mA, 5VDC	-	
ON state voltage drop	-	0.5V maximum	
OFF state leakage current	-	10μA maximum	
Switching times	10ms maximum	Turn-on/off: $80\mu s$ max. (Load resistance $< 4k\Omega$)	
Short-circuit protection	None	Yes	
Life expectancy (1)	100k operations at maximum load	-	

Outputs Power Supply	UID-W1616R	UID-W1616T
Nominal operating voltage	24VDC	
Operating voltage	20.4 - 28.8VDC	
Maximum current consumption	80mA@24VDC	60mA@24VDC ⁽²⁾

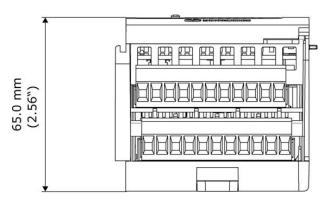
IO/COM Bus	UID-W1616R	UID-W1616T
Bus maximum current consumption	100mA	120mA

LED Indications			
Input LEDs	Green	Input state	
Output LEDs	Green	Output state	
Status LED	A triple color LED. Indications are as follows:		
	Color	LED State	Status
	Green	On	Operating normally
		Slow blink	Boot
		Rapid blink	OS initialization
	Green/Red	Slow blink	Configuration mismatch
	Red	Slow blink	No IO exchange
		Rapid blink	Communication error
	Orange	Rapid blink	OS Upgrade

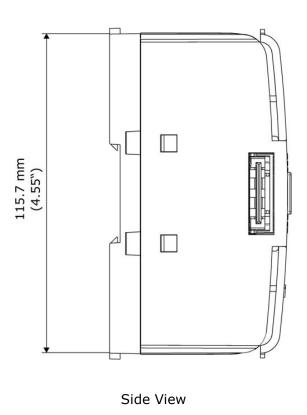
Environmental		
Protection	IP20, NEMA1	
Operating temperature	-20°C to 55°C (-4°F to 131°F)	
Storage temperature	-30°C to 70°C (-22°F to 158°F)	
Relative Humidity (RH)	5% to 95% (non-condensing)	
Operating Altitude	2,000m (6,562 ft)	
Shock	IEC 60068-2-27, 15G, 11ms duration	
Vibration	IEC 60068-2-6, 5Hz to 8.4Hz, 3.5mm constant amplitude, 8.4Hz to 150Hz, 1G acceleration.	

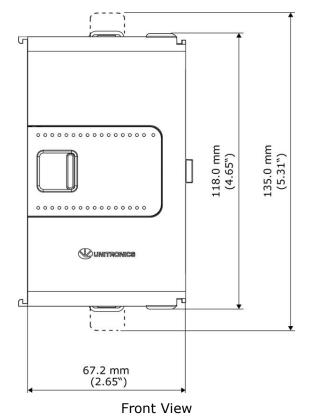
8/16 UniStream™

Dimensions	UID-W1616R	UID-W1616T
Weight	0.230 kg (0.507 lb)	0.226 kg (0.498 lb)
Size	Identical for all models, as shown in the images below	



Top View





Unitronics

Notes

- 1. Life expectancy of the relay contacts depends on the application that they are used in. The product's installation guide provides procedures for using the contacts with long cables or with inductive loads.
- 2. Current consumption does not include load current.

The information in this document reflects products at the date of printing. Unitronics reserves the right, subject to all applicable laws, at any time, at its sole discretion, and without notice, to discontinue or change the features, designs, materials and other specifications of its products, and to either permanently or temporarily withdraw any of the forgoing from the market.

All information in this document is provided "as is" without warranty of any kind, either expressed or implied, including but not limited to any implied warranties of merchantability, fitness for a particular purpose, or non-infringement. Unitronics assumes no responsibility for errors or omissions in the information presented in this document. In no event shall Unitronics be liable for any special, incidental, indirect or consequential damages of any kind, or any damages whatsoever arising out of or in connection with the use or performance of this information.

The tradenames, trademarks, logos and service marks presented in this document, including their design, are the property of Unitronics (1989) (R"G) Ltd. or other third parties and you are not permitted to use them without the prior written consent of Unitronics or such third party as may own them.

08/16